2025/04/09 03:14 1/4 Date Tester

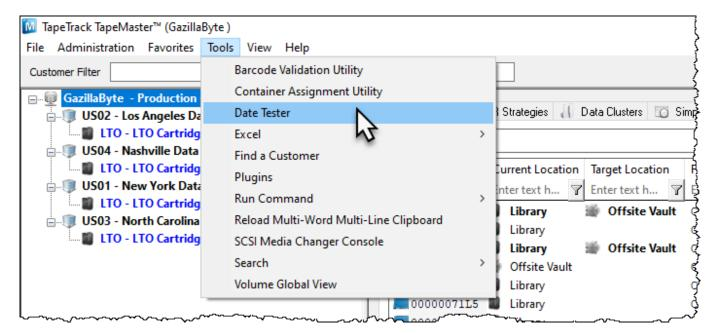
# **Date Tester**

Date Format Tester allows you to enter a date, or range of dates to display the predicted range in a calendar format.

This gives you the ability to check the intended results are contained within the specified dates before any reports are created.

## **Open Date Format Tester**

From the main menu in TapeMaster, select Tools > Date Tester



## **Date Range**

Dates can be entered in several formats, using a single year or a range of dates to span between.

Dates can also be entered as literal dates, such as 2019, or using date calculation variables such as Y-1 which will give you a corresponding date of last year.

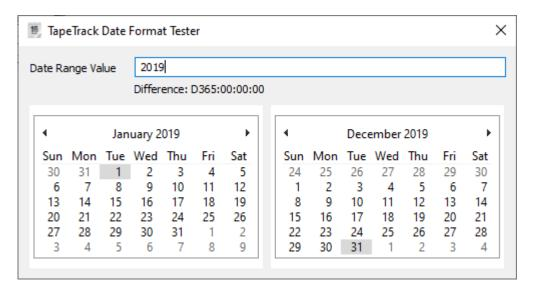
#### **Date Calculation Variables**

Syntax	Description
YYYY-MM-DD	ISO Date Format
*	Today
W	This Week
Р	The oldest Date
F	The most Future Date
М	The first day of this month

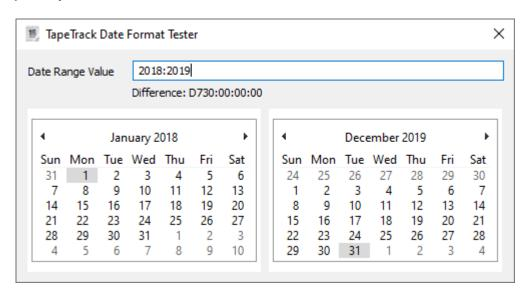
Syntax	Description
m	The last day of this month.
Υ	The first day of the year.
у	The last day of the year.

#### **Date Examples**

January 1st to December 31st 2019. 2019

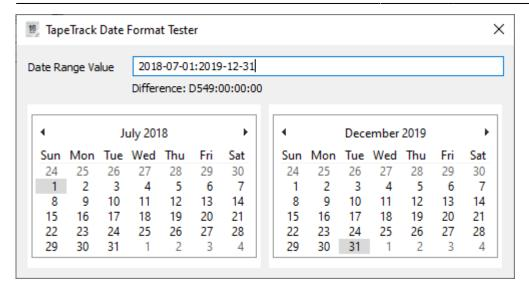


January 1st 2018 to December 31st 2019. 2018: 2019

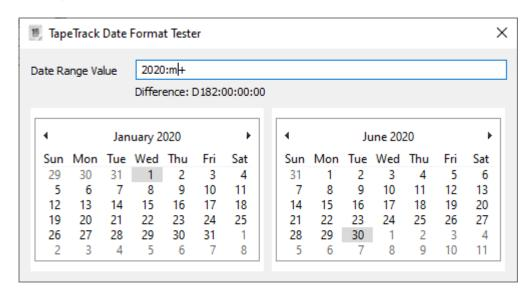


July 1st 2018 to June 30th 2020 2018-07-01:2019-06-30

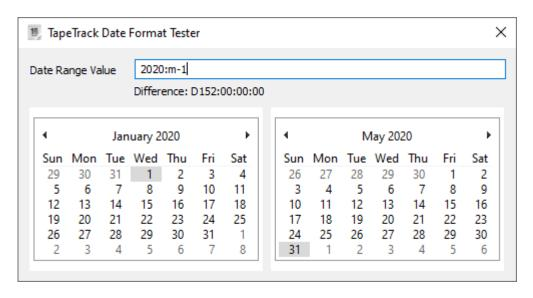
https://rtfm.tapetrack.com/ Printed on 2025/04/09 03:14



January 1st 2020 to end of current month 2020:m+



January 1st 2020 to end of last month 2020:m+



Last update: 2025/01/21 22:07

From:

https://rtfm.tapetrack.com/ - TapeTrack Documentation

Permanent link:

https://rtfm.tapetrack.com/master/date\_tester?rev=1592353751

Last update: 2025/01/21 22:07



https://rtfm.tapetrack.com/ Printed on 2025/04/09 03:14