2025/04/12 06:56 1/4 Temporary License

## **Temporary License**

A temporary license key will allow you to operate the TapeTrack Software without restriction, but this mode of licensing is reserved for those evaluating the TapeTrack Software or those needing a license in an emergency situation.



To get a temporary license you must have TapeMaster running on a machine with Internet access.

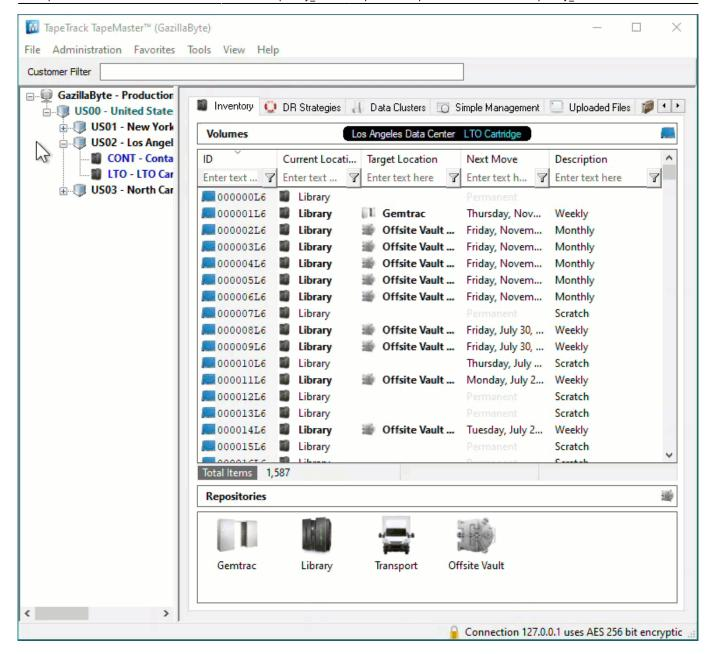
For installation on a computer where Internet access cannot be provided, you will need to contact the Help Desk to provide you with a Software Key.



Temporary licenses are restricted to less than two weeks.

While logged to in TapeMaster as tapemaster, or user-ID with tapemaster rights

1. From the menu click Help → Framework Server Licensing



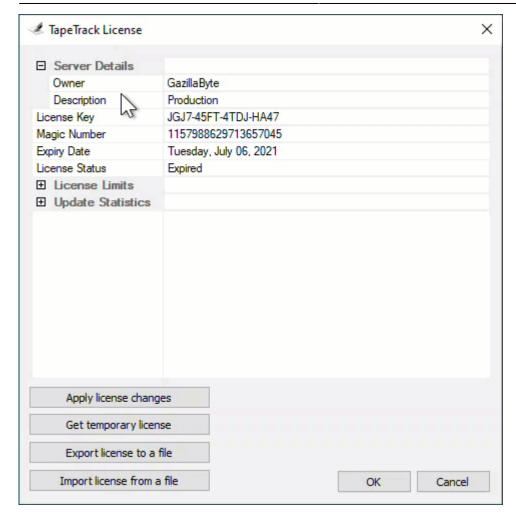


If the menu option **Framework Server Licensing** is greyed out and inaccessible, you do not have sufficient privileges (tapemaster rights) to alter the software license

2. Click Get temporary license and OK

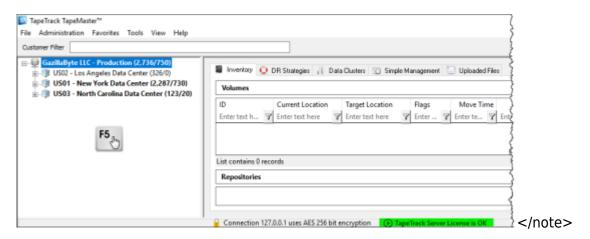
https://rtfm.tapetrack.com/ Printed on 2025/04/12 06:56

2025/04/12 06:56 3/4 Temporary License



Your **License Status** should now display **OK** and your expiry date should now be approximately 12 days from now.

On older releases, to update the TapeMaster display, you will need to click anywhere in the Customer tree and press F5 to refresh the displayed information. The current release will update the display automatically.



## See Also

Obtaining a Permanent License

Last update: 2025/01/21 22:07

From:

https://rtfm.tapetrack.com/ - TapeTrack Documentation

Permanent link:

https://rtfm.tapetrack.com/master/temporary\_license?rev=1625706173

Last update: 2025/01/21 22:07



https://rtfm.tapetrack.com/ Printed on 2025/04/12 06:56