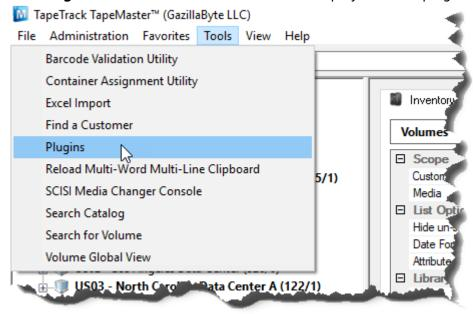
2025/04/05 07:05 1/3 Plugins

# **Plugins**

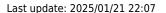
The **Plugins** window under the Tools menu displays a list of plugins currently installed in TapeTrack.

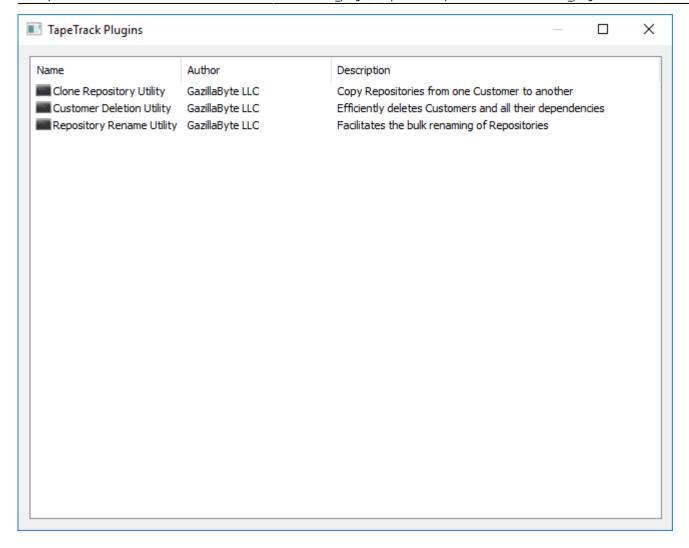


There are three built-in plugins that come with each TapeMaster install. They are:

- Clone Repository Utility: Duplicates a Repository and puts it in another Customer.
- Customer Deletion Utility: Will delete a Customer and all of the Media Types, Repositories, and Volumes.
- **Repository Rename Utility**: Will change a Repository-ID and move all Volumes from the old Repository-ID to the new one.

To run a plugin, double-click it.





### **Clone Repository Utility**

Duplicates a Repository and puts it in another Customer.

#### **Template Repository**

- Customer: Enter the Customer you want to clone the Repository from.
- Media: Enter the Media type to duplicate.
- Repository: Enter the Repository-ID.

#### Target(S)

- Customer: Enter the Customer you want to clone the Repository to.
- Media: Enter the Media type that will be duplicated.

### **Customer Deletion Utility**

https://rtfm.tapetrack.com/ Printed on 2025/04/05 07:05

2025/04/05 07:05 3/3 Plugins

# **Repository Rename Utility**

From:

https://rtfm.tapetrack.com/ - TapeTrack Documentation

Permanent link:

https://rtfm.tapetrack.com/master/tools\_plugins?rev=1504206123

Last update: 2025/01/21 22:07

