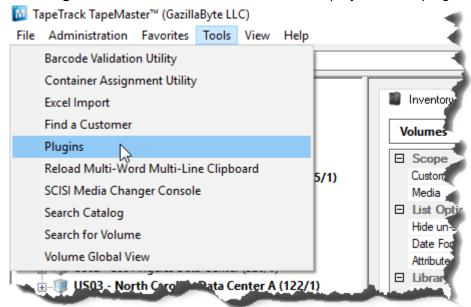
2025/04/08 19:57 1/4 Plugins

Plugins



Only Users with TapeMaster rights will be able to perform tasks with the Plugin tool.

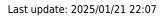
The **Plugins** window under the Tools menu displays a list of plugins currently installed in TapeTrack.

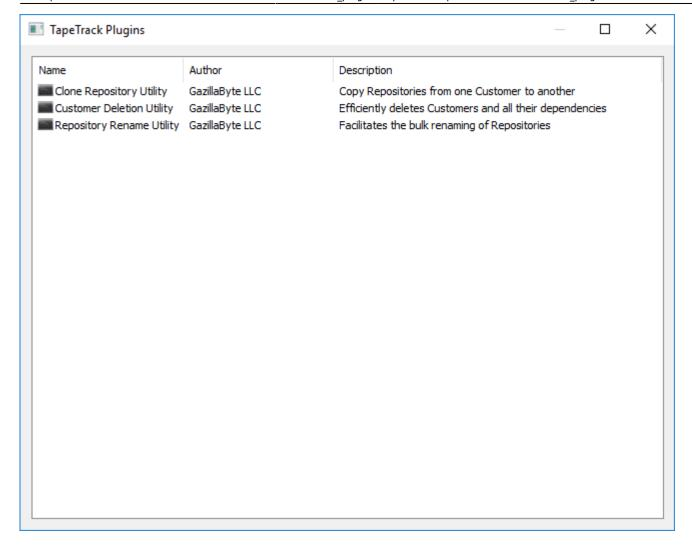


There are three built-in plugins that come with each TapeMaster install. They are:

- Clone Repository Utility: Duplicates a Repository and puts it in another Customer.
- Customer Deletion Utility: Will delete a Customer and all of the Media Types, Repositories, and Volumes.
- Repository Rename Utility: Will change a Repository-ID and move all Volumes from the old Repository-ID to the new one.

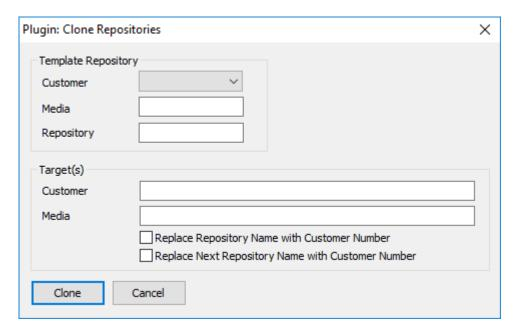
To run a plugin, double-click it.





Clone Repository Utility

Duplicates a Repository and puts it in another Customer.



https://rtfm.tapetrack.com/ Printed on 2025/04/08 19:57

2025/04/08 19:57 3/4 Plugins

Template Repository

- Customer: Enter the Customer you want to clone the Repository from.
- Media: Enter the Media type to duplicate.
- Repository: Enter the Repository-ID.

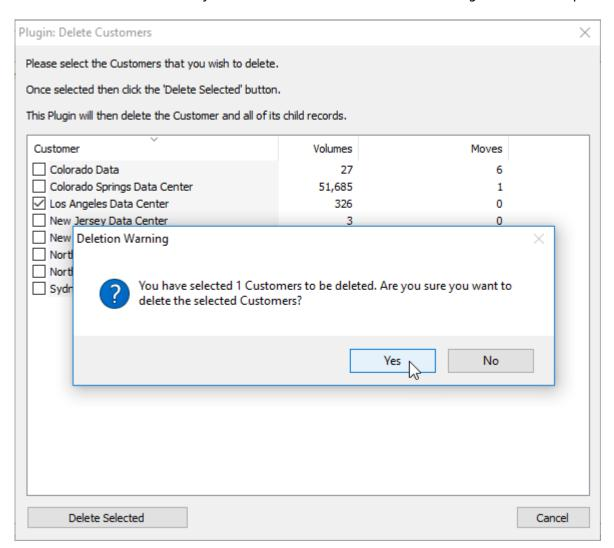
Target(S)

- **Customer**: Enter the Customer you want to clone the Repository to.
- Media: Enter the Media type that will be duplicated.

When you have finished filling in the details click Clone to complete.

Customer Deletion Utility

The Customer Deletion Ultilty will delete the selected Customer along with all it's dependencies.



Repository Rename Utility

Last update: 2025/01/21 22:07

From:

https://rtfm.tapetrack.com/ - TapeTrack Documentation

Permanent link:

https://rtfm.tapetrack.com/master/tools_plugins?rev=1504210110

Last update: 2025/01/21 22:07



https://rtfm.tapetrack.com/ Printed on 2025/04/08 19:57