Starting and Stopping the Service

When performing tasks such as server maintenance it may be necessary to manually start and stop the TapeTrack Service.

Windows

DOS Prompt

From a DOS prompt started as Administrator you can run the following commands:

Microsoft Windows [Version 10.0.14393] (c) 2016 Microsoft Corporation. All rights reserved.

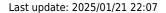
C:\WINDOWS\system32>net stop TMSS10SVC

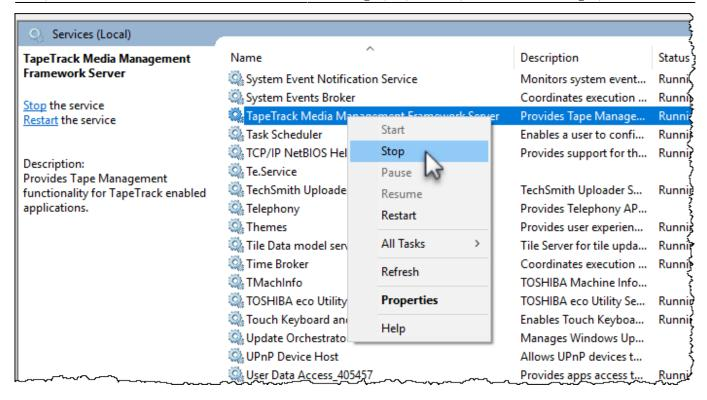
The TapeTrack Media Management Framework Server service is stopping. The TapeTrack Media Management Framework Server service was stopped successfully.

C:\WINDOWS\system32>net start TMSS10SVC

The TapeTrack Media Management Framework Server service is starting. The TapeTrack Media Management Framework Server service was started successfully.

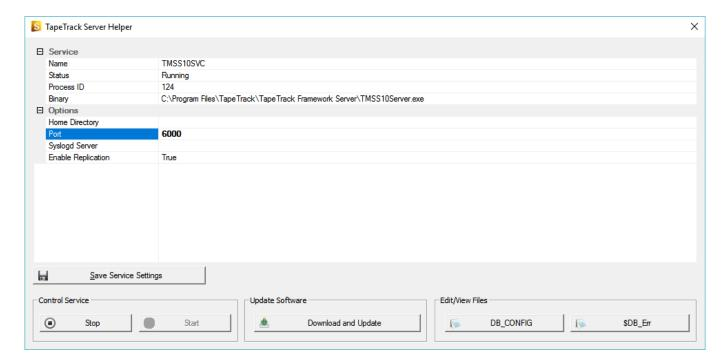
Windows Service Manager





TapeTrack Server Helper

Run the TapeTrack Server Helper App and press the Start or Stop Button in the Server Control Section.



Linux

[root@gazillabyte ~]# service tapetrack stop
Stopping tapetrack (via systemctl): [OK]
[root@gazillabyte ~]# service tapetrack start

https://rtfm.tapetrack.com/ Printed on 2025/04/12 07:16

Starting tapetrack (via systemctl):

[0K]

From:

https://rtfm.tapetrack.com/ - TapeTrack Documentation

Permanent link:

https://rtfm.tapetrack.com/server/start_stop?rev=1496770723

Last update: 2025/01/21 22:07

