2025/04/28 20:19 1/6 Upgrading Checkpoint

# **Upgrading Checkpoint**

Upgrading Checkpoint is a simple process that maintains your server connection and user details during the uninstallation of your current version and installation of the new release.

## **Download Installer**

- Lite 64 Bit
- Lite 32 Bit

### **Remove Current Installation**

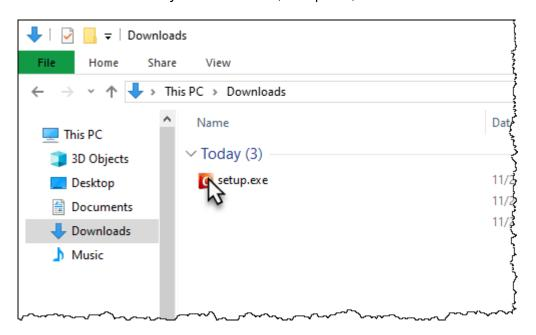
The following instructions are the suggested method for Windows 10.

If you are running another operating system, please follow the instructions for that system.

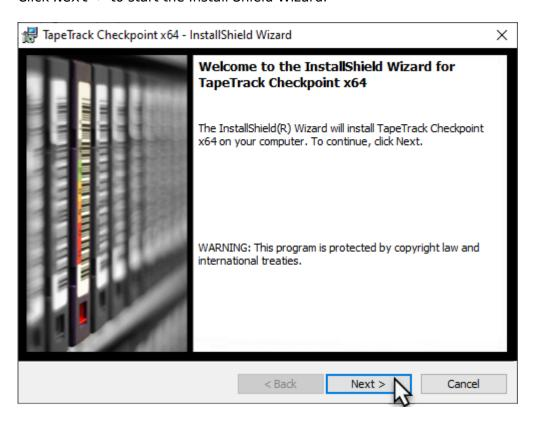
- Open the Start menu.
- Click Settings (Gear icon).
- Click System on the Settings menu.
- Select Apps & features from the left pane to display a list of all installed apps.
- Select Checkpoint from the list by left clicking.
- Click the Uninstall button that appears.
- Click the Uninstall pop-up button to confirm.

## **Install New Release**

Locate the executable you downloaded, setup.exe, and double click to initiate the installation.

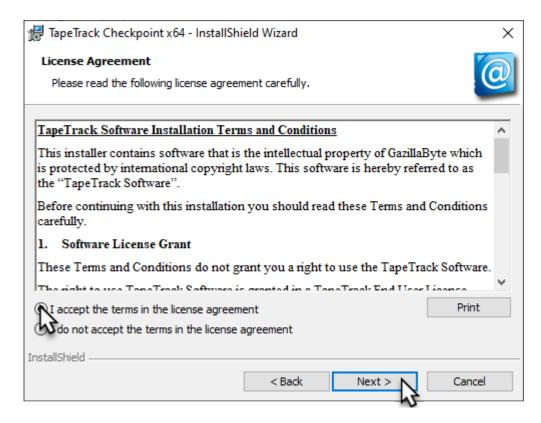


Click Next > to start the Install Shield Wizard.



After reading and agreeing to the License Agreement click I accept the terms in the license agreement and Next > to proceed.

## **Complete Installation**



Click Complete to install Checkpoint in the standard install directory C:\Program

https://rtfm.tapetrack.com/ Printed on 2025/04/28 20:19

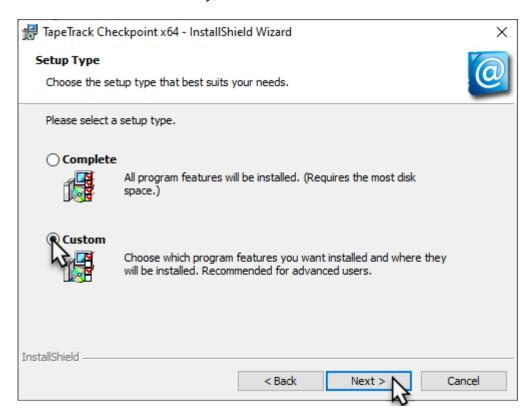
2025/04/28 20:19 3/6 Upgrading Checkpoint

Files\TapeTrack\TapeTrack Checkpoint and Next to continue the installation. Skip down to Start Installation.

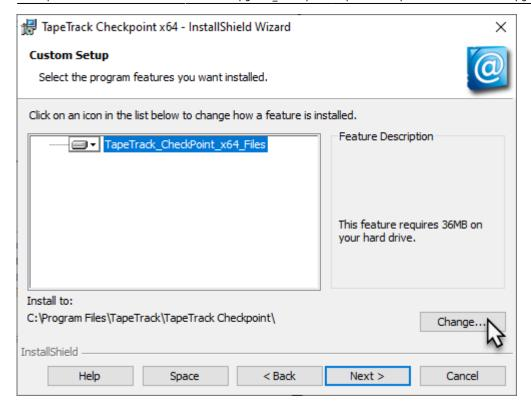
If you wish to install in a custom directory follow instructions for Custom Installation.

#### **Custom Installation**

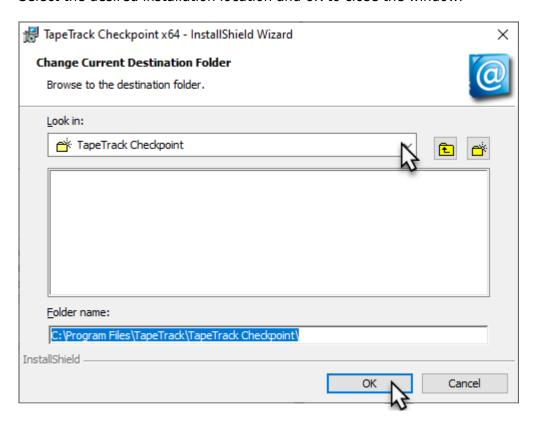
To install in another directory, click Custom and Next.



Click Change to select open the installation location window.



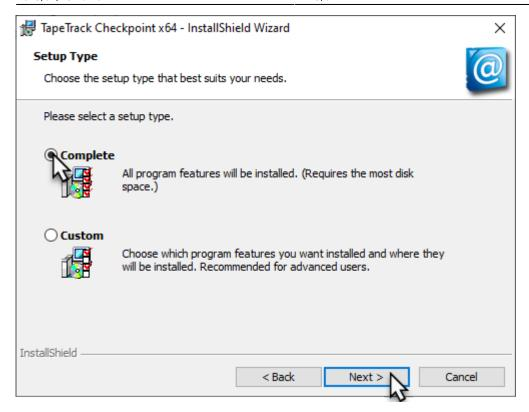
Select the desired installation location and 0K to close the window.



Click Next to proceed.

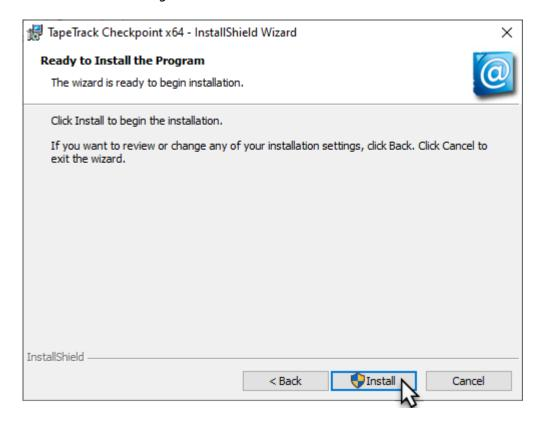
https://rtfm.tapetrack.com/ Printed on 2025/04/28 20:19

2025/04/28 20:19 5/6 Upgrading Checkpoint

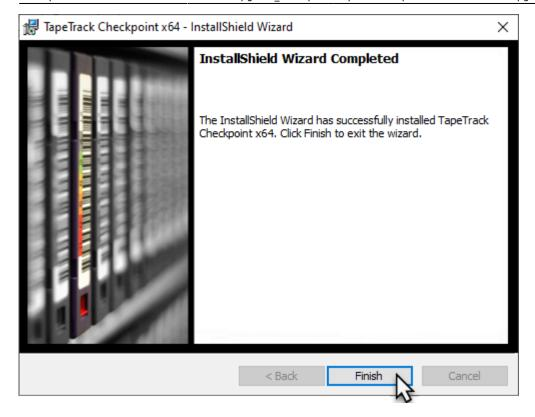


#### **Start Installation**

#### Click Install to begin the installation



Click Finish to exit the installer.



From:

https://rtfm.tapetrack.com/ - TapeTrack Documentation

Permanent link:

https://rtfm.tapetrack.com/technote/upgrade\_checkpoint?rev=1574725577

Last update: 2025/01/21 22:07



https://rtfm.tapetrack.com/ Printed on 2025/04/28 20:19